Speed Enforcement Evaluator

Location: 141 Vanner Rd

GPS:

0' 0.0000 South 0' 0.0000 East

Closest Cross Street:

Croft Way

Analysis Dates:

Thursday, August 29, 2024 Wednesday, September 4, 2024

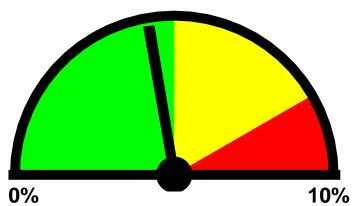
Equipment Used:

Installed By:

Cpl Fialkowski

Requested By:

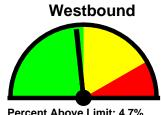
Total Percentage of Enforceable Violations



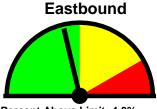
Posted Speed Limit: 25 MPH Enforcement Tolerance: 8 MPH

Enforcement Limit: 34 MPH & Up

Percentage Above Limit: 4.5% Enforcement Rating: LOW







Percent Above Limit: 4.3% Enforcement Rating: LOW

| C | Combined | | | | | | | | | | | | |
|---|----------|------|-------|-------|-------|-------|-------|-------|-------|-------|-------|-------|--|
| | 1-5 | 6-10 | 11-15 | 16-20 | 21-25 | 26-30 | 31-35 | 36-40 | 41-45 | 46-50 | 51-55 | 56-60 | |
| | 5 | 16 | 102 | 390 | 2775 | 6406 | 1892 | 164 | 8 | 4 | 1 | 0 | |

85 percentile = 30

| Westbound | | | | | | | | | | | | | |
|-----------|-----|------|-------|-------|-------|-------|-------|-------|-------|-------|-------|-------|--|
| 1 | 1-5 | 6-10 | 11-15 | 16-20 | 21-25 | 26-30 | 31-35 | 36-40 | 41-45 | 46-50 | 51-55 | 56-60 | |
| | 5 | 5 | 31 | 174 | 1405 | 3092 | 921 | 93 | 5 | 3 | 0 | 0 | |

85 percentile = 30

| Eastbound | | | | | | | | | | | | | |
|-----------|-----|------|-------|-------|-------|-------|-------|-------|-------|-------|-------|-------|--|
| | 1-5 | 6-10 | 11-15 | 16-20 | 21-25 | 26-30 | 31-35 | 36-40 | 41-45 | 46-50 | 51-55 | 56-60 | |
| | 0 | 11 | 71 | 216 | 1370 | 3314 | 971 | 71 | 3 | 1 | 1 | 0 | |

85 percentile = 30