#### Your Company Name

Street Address Location, Zip or Postal Code

Change These in File > Preferences > Titles

## **Speed Enforcement Evaluator**

# Location: 138 Normandy Dr

#### **GPS**:

0' 0.0000 South 0' 0.0000 East

#### **Closest Cross Street:**

Cateau Ct

#### **Analysis Dates:**

Wednesday, August 21, 2024 Wednesday, August 28, 2024

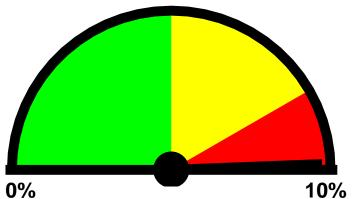
## **Equipment Used:**

## **Installed By:**

Cpl Fialkowski

### Requested By:

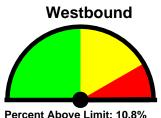
Total Percentage of Enforceable Violations

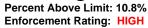


Posted Speed Limit: 20 MPH Enforcement Tolerance: 8 MPH

Enforcement Limit: 29 MPH & Up

Percentage Above Limit: 9.9% Enforcement Rating: HIGH







Percent Above Limit: 9.2% Enforcement Rating: HIGH

Combined													
1-5	6-10	11-15	16-20	21-25	26-30	31-35	36-40	41-45	46-50	51-55	56-60	61-65	>65
0	17	129	448	793	340	71	7	1	0	2	0	0	8

85 percentile = 26

We	estbound	t												
	1-5	6-10	11-15	16-20	21-25	26-30	31-35	36-40	41-45	46-50	51-55	56-60	61-65	>65
	0	11	51	156	384	163	36	6	0	0	2	0	0	5

85 percentile = 27

E	Eastbound													
	1-5	6-10	11-15	16-20	21-25	26-30	31-35	36-40	41-45	46-50	51-55	56-60	61-65	>65
	0	6	78	292	409	177	35	1	1	0	0	0	0	3

85 percentile = 26